

Frequency Doubler

Rev. V3

Features

Input: 5 - 2400 MHzOutput: 10 - 4800 MHz

Input Drive Level: +23 dBm (nominal)

Hermetically-Sealed Package


Description

The FD25H is a passive bridge diode frequency doubler, designed for use in the high volume commercial and test equipment applications. The design utilizes Schottky bridge quad diodes and broadband baluns to attain excellent performance. The use of high temperature solder and welded assembly processes used internally makes it ideal for use in semi-automated and automated assembly. Environmental screening available to MIL-STD-883, MIL-STD-202, or MIL-DTL-28837, consult factory.

Ordering Information

Part Number	Package		
FD25H	TO-8		
FD25HC	SMA Connectorized		
SFD25H	Surface Mount		
MAUC-010499-SFD25H	Surface Mount Screened		

Product Image



Electrical Specifications: $Z_0 = 50\Omega$ $P_{in} = +23$ dBm

Parameter	Test Conditions	Units	Typical	Guaranteed	
				+25°C	-54° to +85°C*
SSB Conversion Loss (max)	f _{in} = 5 - 2400 MHz	dB	12.0	13.5	13.8
Fundamental Suppression (min)	$\begin{aligned} f_{\text{in}} &= 5 \text{ - } 1000 \text{ MHz} \\ f_{\text{in}} &= 1000 \text{ - } 2000 \text{ MHz} \\ f_{\text{in}} &= 2000 \text{ - } 2400 \text{ MHz} \end{aligned}$	dBc	35 25 20	25 20 16	24 19 15
Third Harmonic Suppression	$f_{in} = 5 - 500 \text{ MHz}$ $f_{in} = 500 - 2400 \text{ MHz}$	dBc	40 35	30 25	29 24
Input VSWR	f _{in} = 5 - 2400 MHz	dB	1.5:1	_	_

^{*} The FD25HC specification limits apply at 0°C to +50°C.



Frequency Doubler

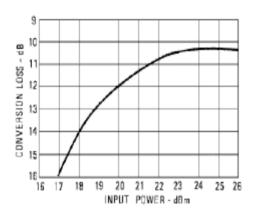
Rev. V3

Absolute Maximum Ratings

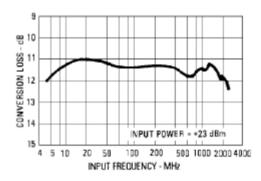
Parameter	Absolute Maximum
Operating Temperature	-54°C to +100°C
Storage Temperature	-65°C to +100°C
Peak Input Power	+27.6 dBm max @ +25°C +25.0 dBm max @ +100°C

Typical Performance Curves

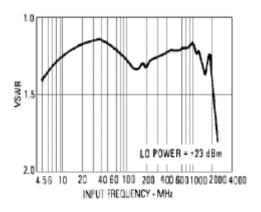
Conversion Loss vs. Input Power



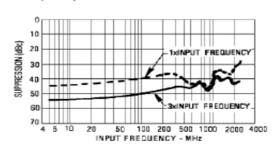
Conversion Loss vs. Input Frequency



VSWR vs. Frequency



Harmonic Suppression vs. Input Frequency

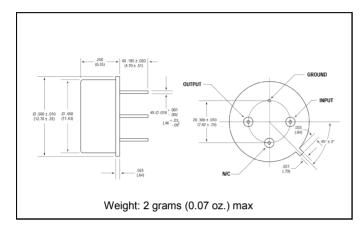




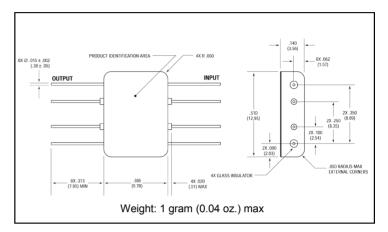
Frequency Doubler

Rev. V3

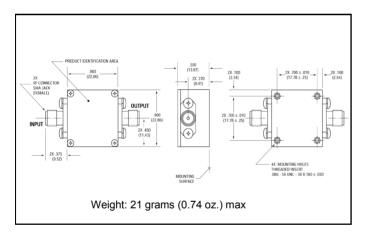
Outline Drawing: TO-8 *



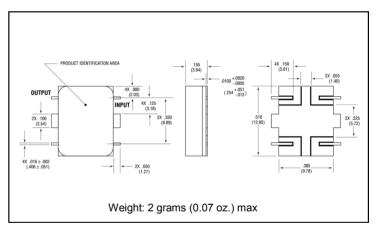
Outline Drawing: Flatpack *



Outline Drawing: SMA Connectorized *



Outline Drawing: Surface Mount *



* Dimensions are inches (millimeters) ±0.015 (0.38) unless otherwise specified.



Frequency Doubler

Rev. V3

M/A-COM Technology Solutions Inc. All rights reserved.

Information in this document is provided in connection with M/A-COM Technology Solutions Inc ("MACOM") products. These materials are provided by MACOM as a service to its customers and may be used for informational purposes only. Except as provided in MACOM's Terms and Conditions of Sale for such products or in any separate agreement related to this document, MACOM assumes no liability whatsoever. MACOM assumes no responsibility for errors or omissions in these materials. MACOM may make changes to specifications and product descriptions at any time, without notice. MACOM makes no commitment to update the information and shall have no responsibility whatsoever for conflicts or incompatibilities arising from future changes to its specifications and product descriptions. No license, express or implied, by estoppels or otherwise, to any intellectual property rights is granted by this document.

THESE MATERIALS ARE PROVIDED "AS IS" WITHOUT WARRANTY OF ANY KIND, EITHER EXPRESS OR IMPLIED, RELATING TO SALE AND/OR USE OF MACOM PRODUCTS INCLUDING LIABILITY OR WARRANTIES RELATING TO FITNESS FOR A PARTICULAR PURPOSE, CONSEQUENTIAL OR INCIDENTAL DAMAGES, MERCHANTABILITY, OR INFRINGEMENT OF ANY PATENT, COPYRIGHT OR OTHER INTELLECTUAL PROPERTY RIGHT. MACOM FURTHER DOES NOT WARRANT THE ACCURACY OR COMPLETENESS OF THE INFORMATION, TEXT, GRAPHICS OR OTHER ITEMS CONTAINED WITHIN THESE MATERIALS. MACOM SHALL NOT BE LIABLE FOR ANY SPECIAL, INDIRECT, INCIDENTAL, OR CONSEQUENTIAL DAMAGES, INCLUDING WITHOUT LIMITATION, LOST REVENUES OR LOST PROFITS, WHICH MAY RESULT FROM THE USE OF THESE MATERIALS.

MACOM products are not intended for use in medical, lifesaving or life sustaining applications. MACOM customers using or selling MACOM products for use in such applications do so at their own risk and agree to fully indemnify MACOM for any damages resulting from such improper use or sale.